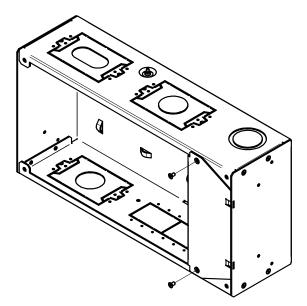


PASS-THRU ENCLOSURE COVER REMOVAL / INSTALLATION (REVERSE STEPS TO REINSTALL)

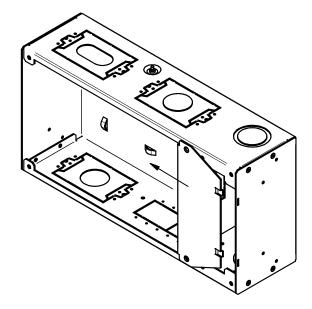
a. REMOVE SCREWS.

c. ROTATE COVER.

F



b. MOVE COVER AWAY FROM SIDE-WALL.



**A** 

6

- d. REMOVE COVER FROM BOX.
- Contraction of the second seco


**REMOVE DISK** 

FOR 1" CONDUIT

KNOCKOUT DETAIL



FOR LOW VOLTAGE DEVICE



FOR RACO 420 ELECTRIC BOX (1 SUPPLIED)

