FL-2000 FLOOR BOX





BLACK FINISH (image shown lighter for clarity)

DESCRIPTION

This unique box is designed for poured concrete floors and provides a practical solution for power, audio and video cable termination and connection. Its dual door design allows full access to the interior of the box when making connections and provides a small cable opening when in service.

The FL-2000 is offered with two standard insert plates. Both insert plates come with divided areas for power and audio/video. The audio/video section has a flat removable plate which can be custom made for the contractor or specified by the consultant. Consult FSR for pricing and availability of custom plates

Cover is available in painted black sandtex.

The box comes prepunched with six knockouts, four 1" or 11/4" in the audio/video section and two 1/2" or 3/4" in the AC section. The AV knockouts are located three on the rear and one on the right side. The two AC knockouts are on the rear and left side.

The FL-2000 consists of 4 pieces: a box, a screw on cover, an internal bracket, and your choice of insert plates. The cover is manufactured from 1/8" steel plate with welded hinges. To aid the contractor in the multiple phases of the construction process, a temporary cover and leveling feet are included.

SPECIFICATIONS

Size: Top: 12½" x 10½" x ½"

Box: 12" x 10" x 6"

Weight: 15 lbs.

Knockouts: AC section one rear and one left

side either ½" or ¾"

A/V section three rear and one right

side either 1" or 11/4"

Finish: Cover: Black Sandtex

Box: Black Paint

ORDERING INSTRUCTIONS

FL-2000 - Requires Cover and Back Box **COVERS**

Item# Part# **Description**

13007 FL-2000-BLK-C Cover Black Sandtex

BACK BOXES - Includes Steel Construction Cover

10091 FL-2000 Bottom FL-2000 Back Box

FL-2000 Series Optional Internal Plates

16964 FL-1500-3GP 3-Gang Large Plate FL-1500-4GP 16965 4-Gang Large Plate 16966 FL-1500-X12P 12 XLR Large Plate 16967 FL-1500-X18P 18 XLR Large Plate

16968 FL-1500-IPSP 3 x 6 IPS Openings Large Plate

Note: All Optional Internal Plates will only fit the FL-1500 or FL-2000 models.

Note: When this box is used on grade, it should be encased in concrete to prevent contact with the grade. To ensure compliance, we recommend using the FSR Pour Pan Accessorv.

FSR Inc.

244 Bergen Boulevard, Woodland Park, NJ 07424 Phone: 973.998.2300 · Fax: 973.785.4207 Web: www.fsrinc.com · E-mail: sales@fsrinc.com

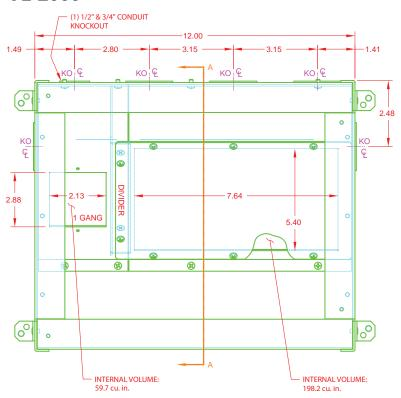
Order Desk: 1-800-332-FSR1

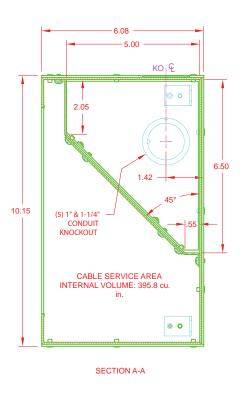
LIT1070B

FL-2000 BACK BOX

- · Locate the floor box in the final position before the floor is poured.
- · Set the height of the floor box so that the top of the temporary cover will be flush with the height of the finished floor
- · Connect conduit, pull wires and install connectors as required.
- · Recheck height before the floor is poured
- · Remove temporary cover and install hinged cover after floor is completed.

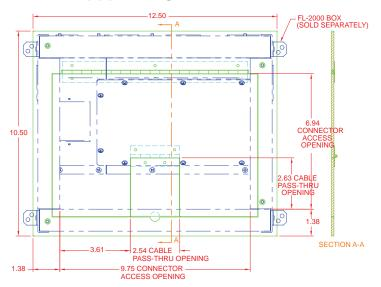
FL-2000





FL-2000 COVER

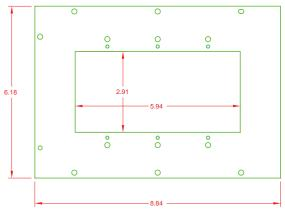
FL-2000-BLK-C



FL-2000 OPTIONAL INTERNAL PLATES

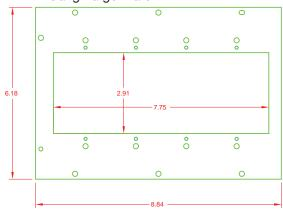
FL-1500-3GP

3-Gang Large Plate



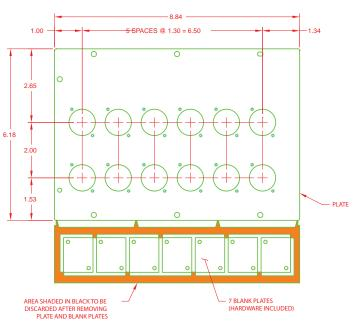
FL-1500-4GP

4-Gang Large Plate



FL-1500-X12P

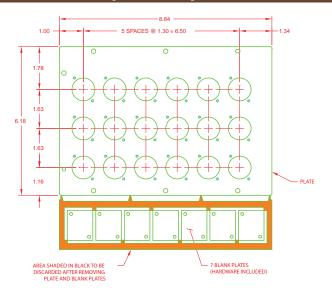
12 Neutrik[™] "D" size punchouts for XLR and other type connectors using the same hole pattern.



FL-2000 OPTIONAL INTERNAL PLATES (CONT'D)

FL-1500-X18P

18 Neutrik[™] "D" size punchouts for XLR and other type connectors using the same hole pattern.



FL-1500-IPSP

3 x 6 IPS Openings Large Plate

